

## NewBabyCare

Birthing bed

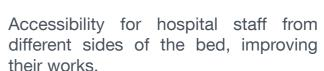




# NewBabyCare Birthing bed

The NewBabyCare labour, delivery and examination bed provides a more comfortable birth throughout all stages of labour.

The ability to change position in one and the same bed provides optimal comfort to the mother.





- We aim to **ensure the mother's**
- and newborn's health while making everyone feel at home, supporting each couple emotionally on their journey, so that every moment is truly special.

# Ergonomic, mobile safe bed

- ♦ We work daily with all the necessary
- technology to ensure that all
   birthing women enjoy a unique delivery experience that meets their expectations.



This bed is designed focusing on ergonomics, optimum safety, mobility and comfort for the expectant mother and the newborn.



Reliable and practical for the hospital staff while in use, this bed supports the care of the birthing woman.



## Rigid mattress platform

Independent and removable fireproof HPL bed bases. Extra protection on the middle section with easy to sanitize sanitary plastic.

## **CPR system on double-sided**

Quick-action double-sided manual system for positioning the backrest section in the event of a cardiorespiratory emergency of the patient.

## Easy and safe transfer

Set of 150 mm servo-steered castors with central braking system, easily accessible even from the sides.


## Split side rails

Minimum bed height in combination with the design of the side rails make it easy for the mother to get out of the bed.

In addition, the side rails can be folded down with a soft lowering system for an easy access by the hospital staff.



Antibacterial epoxy-polyester coated steel structure in compliance with ISO 22196:2011.



Designed so every movement is quick and simple

All stages of labour and delivery can be carried out from the NewBabyCare bed, thanks to the possibility to attach a number of accessories..

## Shorter time; fewer complications

- Today, large number of women
- give birth once or twice in their
- Iifetime. Pardo designed the NewBabyCare bed to make the childbirth experience a **magical** and unique moment to be remembered forever.

## Gynaecological examination —



## Side position ———

Helps the mother relax from contractions, reduces the pain perineum and enhances blood flow to the uterus and the baby.

- Side handles.
- Gynaecological leg rests.

## Upright position with bar



## Pushing position

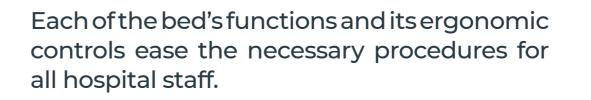
Ideal position for efficient pushing. Optimises the gravity effect and helps opening the pelvis.



- Side handles.
- "L" footrest.

# Easy

- ♠ A professional team
- will be at your side throughout the birth and after delivery, so that you can safely and healthily enjoy your maternity.



Patient and medical staff operation control with function-locking key to prevent misuse.

Basic bed functions can be controlled, and the bed can also be set to Trend & Antitrend.



## Did you know that **NewBabycare...**



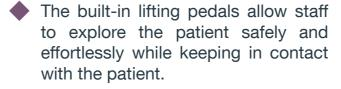
Is equipped with three IPX6 low voltage electro-medical linear actuators, allowing the articulation and different positions of the bed.



The lifting system of the bed base is very stable and heavy-duty, with a load capacity of up to 230 kg.



At the press of a single button, the bed is prepared for emergency situations. The possibility of **Trendelenburg** positioning the mother, accelerates blood flow to the brain in the event of a syncope emergency.



The skin-to-skin contact offers the mother the necessary calm during labour and delivery.





The accessories
trolley allows
optimal storage and
easy access to all
accessory parts.
(optional)

## General **Features**

## Removable headboard

Tool-free headboard fastening system.

## Bumpers

Located at all four corners for shock absorption.

### Position indicator

Shows the inclination of the backrest in a simple way.

#### **Accessories sockets**

Located at the corners of the backrest, they allow attaching accessories, such as the IV pole

### Removable basin

Easily removable stainless steel basin for easy cleaning.

## Standard equipment:

- Removable mattress.
- Waste basin.
- 8 DIN hooks.
- ◆ Set of gynaecological legrests.

## Optional equipment:

- Lifting pedal.
- Battery.
- Grip frame.
- Set of side handles.
- Set of footrest.
- ◆ Set of "L" footrest.
- Accessories trolley.

### Accessories

- ♦ IV-Pole w/ 2 or 4 hooks.
- Trapeze bar.



## **Technical specifications**

Total length with headboard	164 cm
Total width	102 cm
Bed height (without mattress)	Min: 56 cm
	Max: 92 cm
Backrest maximum angle	70°
Trend / Antitrend inclination	16° / 14°
SWL	230 Kg.

\*Bed dimensions may differ depending on the available choice of configurations.

## **Electrical specifications**

Power supply	100-240 V / 50-60 Hz
Max. consumption	3'15 A (400 W)
Protection against water and dust	IPX6
Protection class	Clase II
Grado de protección frente a descarga	Tipo B

## Certified bed

Our working standards comply with ISO standards. Our NewBabyCare bed's reliability is endorsed and certified by several organisations and stakeholders.



















# Taking care from the beginning

Pol. Ind. Centrovía C/ Los Ángeles, 5 50198 La Muela, Zaragoza (Spain)

Tel. (+34) 976 300 033

🖨 Fax (+34) 976 320 647

www.pardo.es



Find further product information on our website